DEMOGRAPHIC SHIFTS 02

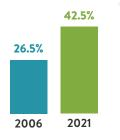
Ontario Youth that Identify as Visible Minority

KEY TAKEAWAY: There is a growing representation of youth identifying as visible minority*, particularly among South Asian youth.

*Statistics Canada defines 'visible minority' as persons, other than Indigenous peoples, who are non-Caucasian in race or non-white in colour.



youthrex.com | @REXforYouth




The percentage of Ontario youth that identify as visible minority rose from 26.5% in 2006 to 42.5% in 2021.

In places like Toronto and Peel, over three quarters of the youth population identify as visible minority youth.





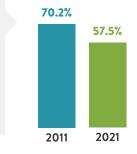
South Asian youth make up over one third of all youth in Ontario who identify as visible minority youth.



In 2021, South Asian youth made up 41.9% of visible minority youth in Waterloo and 57.3% in Peel.



In 2021, Black youth made up 16.5% and Chinese youth 15.1% of the youth population. The number of non-visible minority youth in Ontario fell from 70.2% in 2011 to 57.5% in 2021.





The majority of visible minority youth aged 15-19 were born in Canada.

In 2021, 58.2% of visible minority youth aged 20-24 and 66.3% aged 25-29 were born outside of Canada.



